## FUJITSU Storage ETERNUS AX series All-Flash Arrays, ETERNUS HX series Hybrid Arrays

The Solution for Ransomware





# **Table of Contents**

1.	Ransomware Overview	6
	What Is Ransomware?	6
	The Real Cost of Ransomware	7
2.	Solutions for Ransomware	8
	A Layered Defense Approach	
	Native Detection Tools	
	Native FPolicy	9
	External FPolicy	9
	On-box Anti-Ransomware	
	Recommendations for Recovering from a Ransomware Attack	11
	ONTAP Recovery Capabilities	12
	SnapLock, a Logical Air Gap	13
3.	Conclusion	14

# List of Figures

Figure 1	The two main types of ransomware that are used against organizations today	6
Figure 2	The major cost of ransomware is the downtime an organization faces while recovering	7
Figure 3	Abnormal storage efficiency alert provided by Active IQ Unified Manager	8
Figure 4	FPolicy in external mode integrates with external servers by using FPolicy specific APIs 1	0
Figure 5	Enable anti-ransomware in learning mode for a recommended 30 days before setting to active mode 1	1
Figure 6	The recommended steps to recover from an attack 1	2
-		

# Preface

This document covers what ransomware is; how it has evolved; and how to identify, detect early, prevent the spread, and recover as quickly as possible using our ransomware solution. The guidance and solutions provided in this document are designed to help organizations have cyber resilient solutions while meeting their prescribed security objectives for information system confidentiality, integrity, and availability.

Copyright 2022 FUJITSU LIMITED

First Edition March 2022

### Trademarks

Third-party trademark information related to this product is available at: https://www.fujitsu.com/global/products/computing/storage/eternus/trademarks.html

Trademark symbols such as <sup>™</sup> and <sup>®</sup> are omitted in this document.

### About This Manual

### **Intended Audience**

This manual is intended for system administrators who configure and manage operations of the ETERNUS AX/HX, or field engineers who perform maintenance. Refer to this manual as required.

### **Related Information and Documents**

The latest information for the ETERNUS AX/HX is available at: https://www.fujitsu.com/global/support/products/computing/storage/manuals-list.html

### **Document Conventions**

#### Notice Symbols

The following notice symbols are used in this manual:



Indicates information that you need to observe when using the ETERNUS AX/HX. Make sure to read the information.



Indicates information and suggestions that supplement the descriptions included in this manual.

Everyone knows that a ransomware attack is one of the top cybersecurity threats an organization can face. The potential damage is not just the direct associated recovery costs (which increased 241% between 2019 and 2020, according to Sophos); it is also the effect on the company's reputation and brand.

### What Is Ransomware?

The goal of an attacker employing ransomware is simply to make money as cheaply as possible. Over the years, the strategies used by attackers have evolved. In the past, attackers typically used a distributed denial of service attack, in which a corporation's website that customers use to purchase items is made inaccessible. The denial of service remained in place until a ransom was paid. This strategy is not used much today. Another method is known as a data exfiltration. With this strategy, the attacker gains access to a company's IT systems, moving sensitive data to an unknown location outside of the company, and then threatens to publicly release that data unless a ransom is paid. Data exfiltration is on the rise again with attacks in this area up 133% compared to the previous year, according to Sophos.

The more common version of ransomware, the one that most people are familiar with, is called denial of service ransomware. In this ransomware strategy, an attacker gets you to inadvertently download an encryption program (malware). After it is installed, that malware encrypts all the local client files and every single file that it can on NFS or SMB shares on the corporate network. After the files are encrypted, the original files are deleted and there is no longer any way for you to access the data in the files. You can still see the files because they are still on your network, but you can't access them because the attacker has encrypted them.

In contrast to the earlier methods, denial of service has very low overhead for attackers because they do not have to summon an army of bots to take the corporate website offline, and they do not need to copy your data to another location. An attacker demands that you pay a ransom to obtain the decryption key so that you can regain access to your data. The size of the ransom is typically large enough for an attacker to realize a sizeable chunk of money from the attack but not so large that it is unrealistic for the organization to pay.

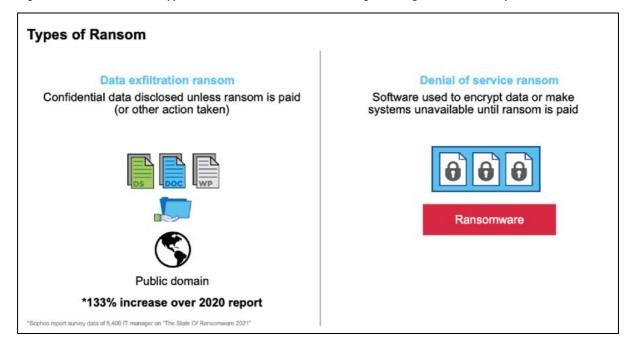
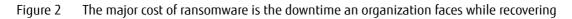


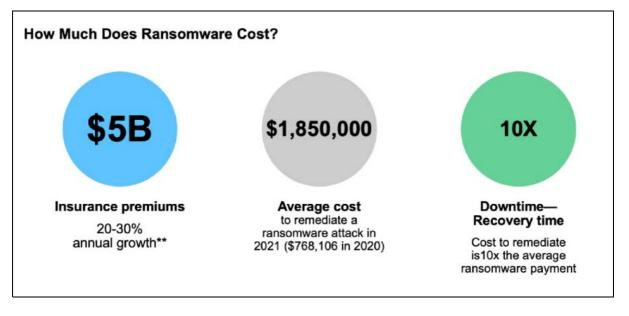
Figure 1 The two main types of ransomware that are used against organizations today

# The Real Cost of Ransomware

You might think that the ransom payment itself is the largest monetary effect on a business. However, although the payment is not insignificant (the average cost is believed to be as much as \$154,108 per incident), it pales in comparison to the real cost of suffering a ransomware incident: downtime.

When an organization cannot access data that is critical to its business, productivity is severely impacted. According to a January 2020 analysis from Coveware, the average downtime from ransomware is more than 16 days, and downtime costs are typically 10 times the actual ransom amount. With an average cost of recovery in the United States at 1.8 million dollars. The effect and resulting cost of the downtime can vary from organization to organization depending on the type of business. Organizations that rely heavily on IT availability (such as e-commerce, equities trading, and health care) are looking at the 10 times cost factor. This means that the organization might face as much as \$1,154,108 for the actual downtime suffered, if not more. Remember that this amount is per incident; multiple incidents can increase the costs. Cyber insurance costs also continue to rise given the very real likelihood of a ransomware attack on the insured companies.





# 2. Solutions for Ransomware

# A Layered Defense Approach

It is important for ransomware detection to occur as early as possible so that you can prevent its spread and avoid costly downtime. However, an effective ransomware detection strategy should include more than a single layer of protection. A good analogy is the safety features of a vehicle for protection in a crash. You would not want to rely on a single feature, such as a seatbelt, to protect you in an accident. Air bags, antilock brakes, and even forward-collision warning are additional safety features that can result in a much better outcome. Ransomware protection should be viewed in the same way.

Hijacking a single user account is just one avenue a hacker might take when launching a ransomware attack; malicious actors are constantly evolving their attack techniques.

Active IQ Unified Manager provides an additional layer of detection for ransomware. Active IQ Unified Manager also generates alerts for abnormal growth of Snapshot copies or for storage efficiency loss, which can indicate potential ransomware attacks.

This is where the anti-ransomware feature in ONTAP 9.10.1 and later comes into play. It leverages built-in on-box machine learning (ML) that looks at volume workload activity plus data entropy to automatically detect ransomware. It monitors activity that is different from UBA, so that it can detect attacks that UBA does not.

## Native Detection Tools

ETERNUS AX/HX has native or built-in tools to help you detect ransomware early. For ONTAP, these tools include Active IQ Unified Manager alerts for abnormal Snapshot copy and volume growth rates and loss in storage efficiency.

W	All active events	✓ Se	arch Event	s	Q ∓ Filter	3			
•	Assign To 🗸 🗸 Ackr	nowledge	O Mark a	as Resolved	Add Alert			🖸 Reports 🗸 🛛 👁	Show/Hide 🗸
	Triggered Time 🗘	Severity	State	Impact Level	Impact Area	Name	Source	Source Type	Assigned To
	Jun 2, 2021, 11:13 PM		New	Risk	Availability	Cluster Lacks Spare Disks	durbkpclu02	Cluster	
	Jun 2, 2021, 11:12 PM	۲	New	Incident	Availability	Some Failed Disks	durbkpclu02	Cluster	
	Jun 2, 2021, 11:07 PM	۲	New	Incident	Availability	Some Failed Disks Volume	durbkpclu01	Cluster	
	Jun 2, 2021, 11:07 PM	0	New	Risk	Availability	Storage Failover 1over Not Possible	durbkpclu01n02b	Node	
	Jun 2, 2021, 9:30 PM		New	Risk	Protection	Asynchronous Vault Lag Warning	vsvdurgen01prd:dur_jow_data01	SnapMirror Relationship	
	Jun 2, 2021, 9:22 PM		New	Risk	Protection	Asynchronous Vault Lag Warning	vsvgengrp01prd:vhio_jow_data01	SnapMirror Relationship	
	Jun 2, 2021, 9:17 PM	0	New	Risk	Capacity	Abnormal storage efficiency	svmnpcgkp02spd:cgkp02spd_root	Volume	
	Jun 2, 2021, 9:17 PM	0	New	Risk	Protection	Volume Snapshot R Days Until Full	svmnpcgkp02spdp02spd_root_m1	Volume	
	Jun 2, 2021, 7:59 PM		New	Risk	Protection	Asynchronous Vault Lag Warning	vsvvmwsan12prd:x40_prd_iboot01	SnapMirror Relationship	
	Jun 2, 2021, 7:59 PM		New	Risk	Protection	Asynchronous Vault Lag Warning	vsvvmwsan04dzp:28_prd_iboot01	SnapMirror Relationship	
	Jun 2, 2021, 7:59 PM		New	Risk	Protection	Asynchronous Vault Lag Warning	symnpcesx10spd:200_spd_ibcot01	SnapMirror Relationship	

Figure 3 Abnormal storage efficiency alert provided by Active IQ Unified Manager

You can also use ONTAP System Manager to look at Snapshot percent change or storage efficiency savings in real time.

# Native FPolicy

FPolicy (an evolution of the name File Policy) is a file-access notification framework that you use to monitor and to manage file access over the NFS or SMB/CIFS protocol. It has been part of ONTAP for over a decade, and it is incredibly useful in helping you detect ransomware. This Zero Trust engine is valuable because you get extra security measures beyond permissions in access control lists (ACLs).

The concept behind Zero Trust is to never trust and to always verify. The key point, though, is that just because a user (or administrator) has permission to access a file or folder, they should not necessarily be able to change whatever content they want to in that location.

FPolicy was initially intended to help you block unwanted files from being stored on your enterprise-grade storage appliance. (For example, many users stored .mp3 files on their home folders before music streaming services like Spotify became popular, enabling users to stream music from their personal devices.) However, FPolicy also gives you a way to block known ransomware file extensions. The user still has full access permissions to their home folder, but FPolicy does not allow them to store whatever files your administrator marks as blocked, whether it is .mp3 files or known ransomware file extensions.

## **External FPolicy**

FPolicy external mode in ONTAP uses UBA (sometimes referred to as User and Entity Behavior Analytics, or UEBA) as the key to stopping a zero-day ransomware attack. To understand how, you need a solid understanding of UBA.

Human beings are creatures of habit. Our habits apply to many things, including how we access and work on data. Users and groups often access particular datasets to perform their jobs. UBA tracks these behaviors, identifies typical access patterns for a user, and can report when that user's behavior differs from the pattern. Going a step further, UBA can also deny access to file data if users are doing something outside their usual patterns. FPolicy external mode integrates with an external server that uses UBA to determine when users are doing things that they do not normally do.

In the following example of a security information and event management (SIEM) system, every CIFS or NFS client request is sent to the FPolicy server, which judges whether access is allowed.

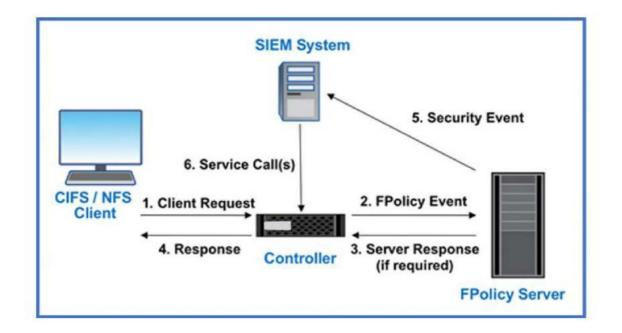


Figure 4 FPolicy in external mode integrates with external servers by using FPolicy specific APIs

This extra level of analysis occurs even if users have file permissions to the file data they are trying to manipulate. Because permissions are hard to get right all the time, UBA with FPolicy can be a much better gauge in determining whether the user is trying to do something nefarious.

UBA is quite powerful, but it is not the end game in fighting against zero-day ransomware attacks. Many Fujitsu partners and vendors have started to incorporate artificial intelligence (AI) and ML in their external FPolicy servers. Because each vendor plugs into the FPolicy feature built into ONTAP, you can harness these AI/ML enhancements right away.

### **On-box Anti-Ransomware**

ONTAP 9.10.1 and later introduces a brand new form of ransomware detection and prevention in its anti-ransomware feature. It leverages built-in on-box ML that looks at volume workload activity plus data entropy to automatically detect ransomware. It also monitors for activity that is different from UBA so that it can detect attacks that UBA does not.

ONTAP anti-ransomware protection is provided as part of the Security and Compliance software bundle. Customers who already have the bundle only need to upgrade to the latest version of ONTAP (ONTAP 9.10.1) to take advantage of the feature. It's configurable through the ONTAP built-in management interface, System Manager, and is enabled on a per-volume basis.

The anti-ransomware feature starts in learning mode. Fujitsu recommends a period of at least 30 days so that the ML has a chance to understand the typical workloads on the NAS volumes. When anti-ransomware is put into active mode, it starts looking for the abnormal volume activity that might potentially be ransomware.

Figure 5 Enable anti-ransomware in learning mode for a recommended 30 days before setting to active mode

Anti-ransomwa	are	
Enabled in	learning mode	Pause anti-ransomware
Started Time: 15 Sep 202	1 12:36:PM	
The system has been on the workload char		oad characteristics of this volume. Several observation
A learning period	of 7 to 30 days is recomm	
<ul> <li>You can switch fro</li> </ul>	m "learning" to "active" ight lead to too many fa	
Switching early m	ighter ready for the title () the	

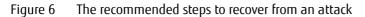
If abnormal activity is detected, an automatic Snapshot copy is taken, which provides a point in time taken just before the infection. Simultaneously, an automatic alert is generated that allows administrators to see the abnormal file activity so that they can determine whether the activity is indeed malicious and take appropriate action. Or, if the activity was an expected workload, they can easily mark it as a false positive; the anti-ransomware ML notes the change in workload and no longer flags it as a potential attack. In addition, the feature does not disrupt I/O in any way. Instead, it provides administrators with native analytics, insights, and data recovery capabilities for unprecedented on-box ransomware detection. The anti-ransomware feature makes it easier than ever to enable automatic ransomware detection for your NAS workloads in ONTAP.

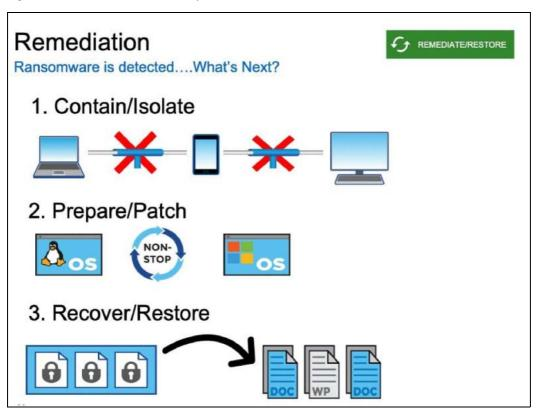
To learn more about the anti-ransomware feature, see the anti-ransomware ETERNUS AX/HX documentation.

### Recommendations for Recovering from a Ransomware Attack

Your first instinct after a ransomware attack might be to instantly recover your data. You can certainly do this, but if you don't take other steps to make sure that the ransomware does not come back, you are likely to end up being reinfected and the effort will waste valuable time.

There are three key steps to remediate your environment properly and holistically from ransomware infection. These steps are depicted in the following graphic and are preferably completed in the order listed (although, it is not required).





This approach is the most effective way to make sure that when you restore your data it is going to be safe from reinfection.

## **ONTAP Recovery Capabilities**

Everyone knows that the quickest way to recover from a ransomware attack is to restore from backup. It sounds simple enough, but the actual restore process can be complex, not to mention slow.

- Has the backup data also been encrypted?
- Are the backups that I need still there?
- How much time will it take to restore the encrypted data?
- Will restoring the data affect my production workload?

It is important to take necessary actions for all the above to avoid extended downtime (the real cost of ransomware) during a restore.

ONTAP Snapshot technology is the key to satisfying all these requirements and providing rapid restores (terabytes in seconds), protecting your backups from ransomware encryption, and preventing deletion of valuable backup data. You can leverage the power of Snapshot copies throughout your entire ecosystem for things such as disaster recovery, data archiving, and data tiering.

# SnapLock, a Logical Air Gap

A growing trend is for attackers to destroy the backup copies and, in some cases, even encrypt them. That is why many in the cybersecurity industry recommend using air gap backups as part of an overall cyber resiliency strategy.

The problem is that traditional air gaps can significantly increase restoration time, thus increasing downtime and the overall associated costs. It also generally adds complexity. A logical air gap is an excellent substitute for a traditional air gap because it has the same security protection principles while keeping the backup online. With Fujitsu, you can solve the complexity of tape or disk air gapping with logical air gapping, which can be achieved with immutable Snapshot copies and SnapLock Compliance.

The SnapLock feature was released more than 10 years ago to address the requirements of data compliance, such as Health Insurance Portability and Accountability Act (HIPAA), Sarbanes-Oxley, and other regulatory data rules. You can also vault primary Snapshot copies to SnapLock volumes so that the copies can be committed to WORM, preventing deletion. There are two SnapLock license versions: SnapLock Compliance and SnapLock Enterprise. For ransomware protection, Fujitsu recommends SnapLock Compliance because you can set a specific retention period during which Snapshot copies are locked and cannot be deleted, even by ONTAP administrators or Fujitsu Support.

It is very clear that ransomware, like so many other malware threats, continues to evolve. Just as defensive methods improve, so do the attack methods and vectors. Although no single solution can thwart all attacks, using a portfolio of solutions, including partnerships and third parties, provides a layered defense.

The ETERNUS AX/HX provides various effective tools for visibility, detection, and remediation, helping you to spot ransomware early, prevent this spread, and recover quickly, if necessary, to avoid costly downtime. Traditional layered defense solutions remain prevalent, as do third parties and partner solutions for visibility and detection. Effective remediation remains a crucial part of the response to any threat. The unique industry approach leveraging the immutable Snapshot technology and SnapLock logical air gap solution is an industry differentiator and the industry best practice for ransomware remediation capabilities.

#### FUJITSU Storage ETERNUS AX series All-Flash Arrays, ETERNUS HX series Hybrid Arrays The Solution for Ransomware

#### P3AG-6542-01ENZ0

Date of issuance: March 2022 Issuance responsibility: FUJITSU LIMITED

- The content of this manual is subject to change without notice.
- This manual was prepared with the utmost attention to detail. However, Fujitsu shall assume no responsibility for any operational problems as the result of errors, omissions, or the use of information in this manual.
- Fujitsu assumes no liability for damages to third party copyrights or other rights arising from the use of any information in this manual.
- The content of this manual may not be reproduced or distributed in part or in its entirety without prior permission from Fujitsu.

